Side-Eject Manual-Tie Horizontal Bale

NEXGEN's patented line of Side-Eject Horizontal Balers are uniquely engineered to maximize productivity. They include many features not found on conventional closed end balers.

Features & Benefits

Switch recyclables without contamination and maximize the value of your product.

 Minimize spillage between bales and reduce the need to "double handle" materials.

Remove finished bales quickly and automatically to improve efficiency of your operation.

Front bale tie off saves valuable floor space and eliminates trips behind the baler.



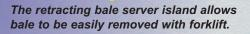
www.NEXGENbalers.com

NEXGEN'S Side-Eject Balers offer.

- Increased product value by eliminating contamination between bales as the operator changes materials being processed.
- Maximum bale weights with Nexgen's Bale Made Indicator which signals the bale is finished. No time consuming "flag Pole" or manual measuring device to compromise bale quality.
- Eliminates spillage

commonly found with conventional balers. No need to "double handle" materials being processed.

Remove each bale from bale chamber quickly and easily with Nexgen's *patented Side-Eject feature and Bale Server Island. Unlike conventional balers that require an operator and forklift to free the bale from the end of the bale chamber, the Nexgen Side-Eject design provides positive and complete bale ejection every time.



NEXGEN's Side-Eject vs. Conventional End-Eject Balers

Step	NEXGEN Side-Eject	Conventional End-Eject			
1	Feed Material	Insert front end of wire ties			
2	Fill until "bale made" signal	Feed Material			
3	Insert wire and tie off	Fill until "bale made" signal			
4	Depress "home" button	Insert rear end of wire ties			
5	Open door	Walk behind to tie bale			
6	Eject bale w/eject switch	Feed front wire ties for next bale			
7	Lift bale with forklift	Open door			
8	Retract server island	Engage "flag pole" gauge			
9	Close door and repeat	Feed next bale to push out bale			
10		Retract "flag pole"			
11	6	Extract wedged bale from chamber			
12	Less	Lift bale with forklift, etc.			
13	Steps	Clean up spillage			
14	oteps	Adjust wire on loose bale			
15	Close door and repeat				



Operator inserting wire ties.

Exclusive Front Bale Tie-Off System

NEXGEN's side-eject balers feature a specially designed wire guide system that allows the operator to quickly direct tie wires around the bale from the front of the baler. This eliminates the need to go behind the baler and loosen hanging wires that drag as bale is made.

Other Standard Features: A complete Recycling System for Your Heavy Duty Application!

Built to Endure

Extra deep, structural member bale chamber sides–2.5 times as strong as most other balers. Other heavy duty features include: 3/8" charge chamber sides and 1/2" floor.



Bolt-On Shear Blades,

which are adjustable and replaceable, cut material as bale is made and minimize the problems associated with irregular bales, which are difficult to stack and tie off.



Spring Loaded Retainer Dogs are located on

each side of the bale cham-

ber to produce superior springback control of materials being processed.



Chute Feed Hopper with Inspection Door and Interlock Switch

will accommodate pneumatic, gravity, or conveyor feeding systems.



Hydraulic Door Latch standard on all models except the 620-E.

Programmable Controller

customizes operation and eliminates relays and timers that can cause maintenance problems. Each electrical component is UL and CSA listed.

Advanced Power Pack Design

Marathon's Power Pack with hydraulic oil has all the valves contained in a single manifold to minimize the number of hose connections. To further improve the hydraulic system, Nexgen uses hydraulic connections with "O" ring fittings that prevent leaks.



NEXGEN Patented Automatic Side Ejection Features Push Button Ease

How it works:

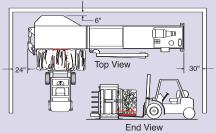
Pressure is relieved from the bale in three directions to achieve positive and complete bale ejection from the chamber.

This advanced method of bale ejection begins by activating the "Home Button" which causes the platen to retract to a pre-set location relieving **end force** on the bale. The operator then opens the chamber door which relieves **side force** and automatically unlocks the hinged upper section of the chamber to relieve **vertical force** on the bale.

With pressure on the bale effectively

relieved from all directions, a hydraulic powered **Server Island**, located on the floor of the bale chamber, pushes the bale out of the chamber, quickly and completely. The **server island** functions as a pallet, eliminating costly construction of permanent guide islands. After the bale is removed with a forklift or pallet jack, the **server island** is retracted–saving valuable space.

Save Valuable Space



Install the NEXGEN Side-Eject Baler up against a wall or in a tight space. Minimal floor space is needed for operation due to NEXGEN's unique Front baler Tie-Off and Side-Eject design.

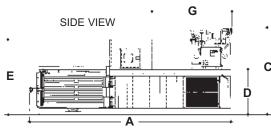
Other Standard Features: Lower Photo Cell • Power On Light • Bale Made Light • Hydraulic Oil • 460 Volt • Power Disconnect Switch • Center Position Valve • 10 Micron Return Line Filter • 100 Mesh Suction Line Strainer • Blue Color • Key Operated Start, On/Off Switch • Audio/ Visual Start-Up Alarm • Left or Right Bale Eject • Oil Cooler (standard on 30 HP models) • 400BHN Abrasion resistant floor plates & ram bottom liner plates.

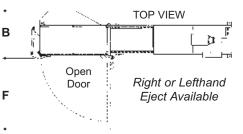


Specifications NEXGEN Side-Eject Horizontal Balers

Model	SE-504842-830	SE-504242-830	SE-503042-830	SE-503042-720	SE-503042-620-E		
Bale Length	72"	72"	72"	72"	72"		
(Optional Lengths Available)	1829mm	1829mm	1829mm	1829mm	1829mm		
Bale Width x Height	48"x42"	42"x42"	30"x42"	30"x42"	30"x42"		
	1219mm x 1067mm	1067mm x 1067mm	762mm x 1067mm	762mm x 1067mm	762mm x 1067mm		
Clear Top Opening	50"L x 46"W	50"L x 40"W	50"L x 28"W	50"L x 28"W	50"L x 28"W		
	1270mm x 1168mm	1270mm x 1016mm	1270mm x 711mm	1270mm x 711mm	1270mm x 711mm		
ale Weight (OCC)	1800 - 2000 lbs.	1600 - 1800 lbs.	1300-1500 lbs.	1200 - 1400 lbs.	1100 - 1300 lbs.		
	817 - 907 kg	726 - 817 kg	590 - 680 kg	544 - 635 kg	499 - 590 kg		
Vire Ties (OCC) Quantity / Gauge / Length	5 @ 11ga 21 ft.	5 @ 11ga 20 ft.	5 @ 11ga 18 ft.	5 @ 12ga 18 ft.	5 @ 12ga. 18 ft.		
Performance							
Cycle Time (empty)	20 sec.	20 sec.	20 sec.	22 sec.	41 sec.		
Platen Force	125,700 lbs.	125,700 lbs.	125,700 lbs.	96,200 lbs.	70,700 lbs.		
	559.14 kN	559.14 kN	559.14 kN	427.92 kN	314.49 kN		
Platen Pressure	63.9 psi	73.0 psi	102.2 psi	78.2 psi	57.5 psi		
	440.6 kPa	503.3 kPa	704.7 kPa	539.2 <i>kPa</i>	396.5 kPa		
Penetration	16"	16"	16"	16"	16"		
	406mm	406mm	406mm	406mm	406mm		
Hydraulic/Electric							
Notor	30 hp	30 hp	30 hp	20 hp	20 hp		
	22.4 <i>kW</i>	22.4 kW	22.4 <i>kW</i>	14.9 <i>kW</i>	14.9 kW		
Pump	75 gpm	75 gpm	75 gpm	49 gpm	18.5 gpm		
	283.9 lit/min	283.9 lit/min	283.9 lit/min	185.5 lit/min	70.0 lit/min		
Operating Pressure	2500 psi	2500 psi	2500 psi	2500 psi	2500 psi		
	172 bar	172 bar	<i>172 bar</i>	172 bar	172 bar		
Cylinder - Bore / Rod	8" x 4.5"	8" x 4.5"	8" x 4.5"	7" x 4.5"	6" x 4"		
	203mm x 114mm	203mm x 114mm	203mm x 114mm	178mm x 114mm	152mm x 102mm		
Cylinder Stroke	68"	68"	68"	68"	68"		
	1727mm	1727mm	1727mm	1727mm	1727mm		
Reservoir	150 gal.	150 gal.	150 gal.	150 gal.	55 gal.		
	<i>568 lit.</i>	<i>568 lit.</i>	<i>568 lit.</i>	<i>568 lit.</i>	208 lit.		
Pump Type	Vane	Vane	Vane	Vane	Gear		
Weight	18,700 lbs.	17,700 lbs	15,200 lbs	15,000 lbs	12,400 lbs		
	<i>8482 kg</i>	8029 kg	6895 kg	6804 kg	5625 <i>kg</i>		

Dimensions	Α	В	С	D	Е	F	G
SE-504842-830	20'-10" (6350mm)	77" (1956mm)	105" (2667mm)	55" (1397mm)	92" (2337mm)	86" (2184mm)	97" (2464mm)
SE-504242-830	20'-10" (6350mm)	71" (1803mm)	105" (2667mm)	55" (1397mm)	92" (2337mm)	86" (2184mm)	97" (2464mm)
SE-503042-830	20'-10" (6350mm)	59" (1499mm)	105" (2667mm)	55" (1397mm)	92" (2337mm)	86" (2184mm)	97" (2464mm)
SE-503042-720	20'-10" (6350mm)	59" (1499mm)	105" (2667mm)	55" (1397mm)	92" (2337mm)	86" (2184mm)	97" (2464mm)
SE-503042-620-E	20'-10" (6350mm)	59" (1499mm)	88" (2235mm)	55" (1397mm)	92" (2337mm)	86" (2184mm)	97" (2464mm)





Material Thicknesses

Ram Face: 1/2" PL w/1" bars (3/8" on 620-E) Ram Bottom: 1/2" (3/8" on 620-E) Liner Plate: 3/8" Ram Top: 3/8"; Floor: 1/2" (3/8" on 620-E) Bale Chamber Sides: 3/8" (1/4" on 620-E) Charge Chamber Sides: 3/8"

Options

- Cart Dumper System
- Carts
- Tongue & Groove Floor/Ram
- Conveyor Stop Control
- Bale Wire
- Material Selector Switch
- No Front Tie-Off
- Secondary Control Station with Lock-out
- Remote Power Pack Accessory Control Options
- Remote Control Station
- Special Paint
- Oil Cooler (stnd on 30hp models)

Pictures in this literature are illustrative only. Specifications are subject to change without

notice in order to accommodate improvements to

the equipment. Certified in compliance with ANSI Regulation Z245.5 and all OSHA standards.

Products must be used with safe practice and in

accordance with said regulations and standards.

- Immersion Oil Heater
- Oil Temp. Shut Down
- Low Oil Shut Down
- 60" Feed Opening
- Ground Feed Hopper with Extra Stop Switch
- Extra Stop Switch
- 208/230 & 575 Volt
- Sonic Sensor
- Upper Photo Cell





MP-2.5M-10/2005 ©1995 Marathon Equipment Company

P.O. Box 1798 Vernon, AL 35592-1798 USA (205) 695-9105 • fax (205) 695-7250

1-800-633-8974

NEXGEN® is a trademark of Marathon Equipment Company